

## Power of colors since 1862

Tikkurila Annual General Meeting on April 4, 2017 Erkki Järvinen, President and CEO



### **Disclaimer**

In this presentation, all forward-looking statements in relation to the company or its business are based on the management judgment, and macroeconomic or general industry data are based on third-party sources, and actual results may differ from the expectations and beliefs such statements contain.

April 4, 2017 2



## **Contents**

- Year in brief
- Strategy
- Outlook



## Year in brief

April 4, 2017 4



## TIKKURILA

Tikkurila is the leading paints and coatings professional in the Nordic region and Russia. With our roots in Finland, we now operate in 14 countries. Our high-quality products and extensive services ensure the best possible user experience in the market. Sustainable beauty since 1862.

Revenue EUR 572 million

Adjusted operating profit EUR 54 million (9.4% of revenue)

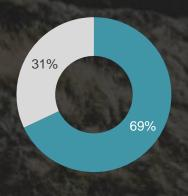
More than 3,000 employees

Production in nine countries

Products available in over 40 countries

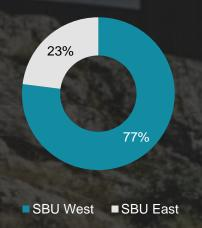
Leading market position in main markets

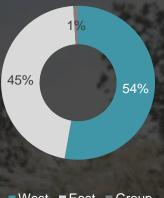
Revenue by segment



■West ■East

Operating profit\* by segment Personnel by segment





■West ■East ■Group

<sup>\*</sup> Adjusted, excl. Group items



## Full-year highlights

#### Development 2016 vs. 2015

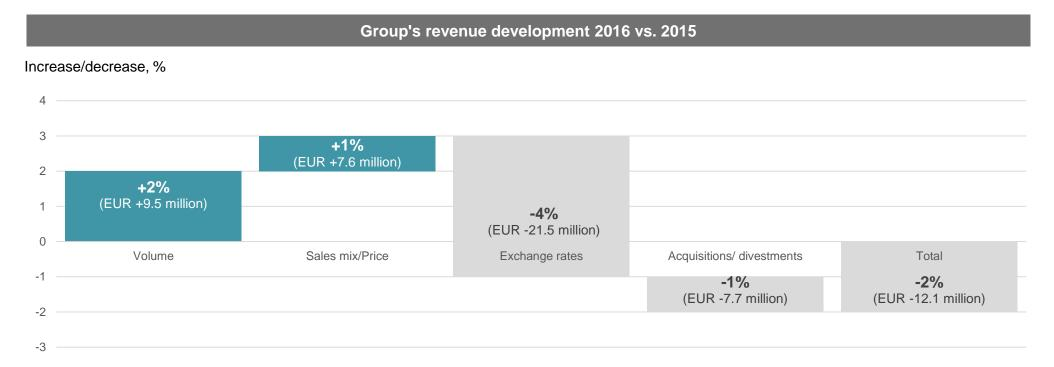
- Euro-denominated revenue for the entire year decreased by 2 percent, but grew in local currencies. The exchange rate development and divestments exerted a negative impact on revenue, totaling approximately EUR 28 million
- Sales volumes grew in all key markets with the exception of Russia, where the decline in volume nevertheless clearly leveled out. China's strong development continued
- Profitability was weakened by higher sales and marketing costs, in particular
- EPS increased due to exchange rate changes
- Cash flow was negatively impacted by lower profitability, higher level of trade receivables due to the differences in the timing of sales, as well as inventory levels, which were increased in order to secure the service level

Key figures								
EUR million	1-12/2016	1-12/2015	Change %					
Revenue	572.0	584.1	-2.1%					
Adjusted operating profit	54.0	58.9	-8.3%					
Adjusted operating profit, %	9.4%	10.1%						
Operating profit (EBIT)	53.1	61.7	-13.9%					
Operating profit (EBIT), %	9.3%	10.6%						
EPS, EUR	1.01	0.94	7.2%					
ROCE, %, rolling	18.5%	22.2%						
Cash flow after capital expenditure	22.7	32.6	-30.4%					
Net interest-bearing debt at periodend	58.7	46.2	27.0%					
Gearing, %	28.1%	23.7%						
Equity ratio, %	50.9%	51.1%						
Personnel at period-end	3,033	3,100	-2.2%					



## Slight increase in comparable revenue

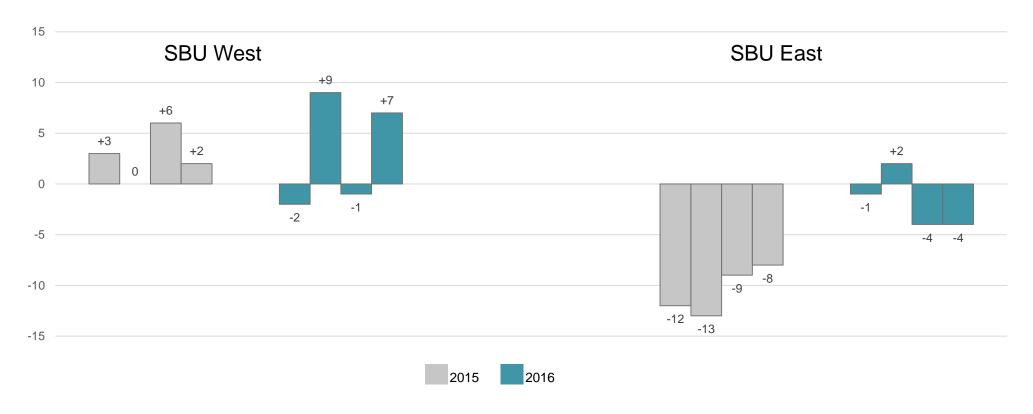
EUR million	10–12/2016	10-12/2015	Change %	1–12/2016	1–12/2015	Change %
Revenue	104.2	103.4	0.7%	572.0	584.1	-2.1%





## Growth in the west, situation stabilizing in the east

Sales volume development by quarter, % change from the comparison period





### **Conclusions**

- Volumes grew in the west; decline in volumes diminished and stabilized in the east
- Measures to boost sales volumes were continued in all market areas; higher sales and marketing costs in the western markets burdened profitability
- Sentiment seems to be improving in Russia and Finland
- Investments in business development and growth supporting measures will be continued
- Pressures for raw material price increase; particularly the prices for titanium dioxide and oil related raw materials started to increase in Q4/2016. Recently, the availability and price development related uncertainties linked with titanium dioxide have increased significantly





## Strategy

April 4, 2017 10



### **Our end-customers**



\*Tikkurila estimate

11



## We help our customers to succeed in surface protection and decoration



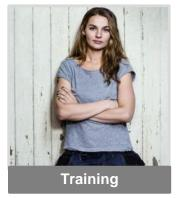



















## **Sustainability principles**

QUALITY, **SAFETY & DURABILITY USER EXPERIENCE** 

- Long service life of surfaces
- High product and user safety
- Water-borne and low-emission products
- Eco-labels and allergy labels
- Sustainable packaging solutions
- Training and advice services
- Good partner with retail and customers
- Supplier management and raw material traceability
- Resource-efficient and certified supply chain
- Ethical business operations
- Active in the local communities



## Tikkurila market shares in decorative paints in key markets in 2015



Source: SVEFF (Sweden, value), Chem-Courier (Russia, volume), Association of Finnish Paint Industry (Finland, value), IBP Research (Poland, volume)



## Tikkurila strategy

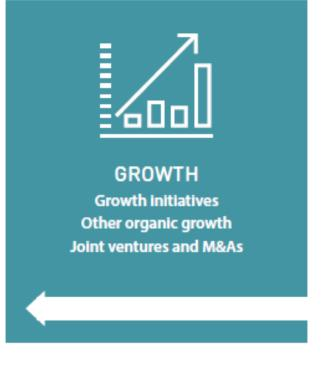
#### KEY SUCCESS FACTORS

- Brands
- Services
- Innovations
- · Know-how
- Sustainability
- = Best end-user experience

#### LONG-TERM FINANCIAL TARGETS

- Revenue EUR 1 billion
- Adjusted operating profit >12%
- ROCE >20%
- Gearing < 70%

#### STRATEGIC PRIORITY AREAS







## Long-term growth avenues

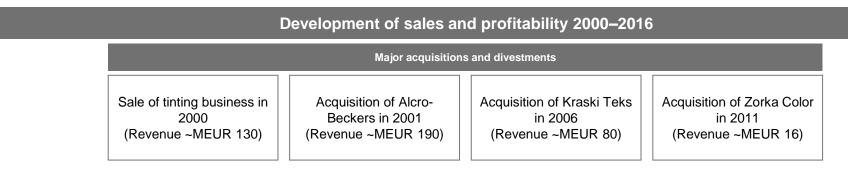
LONG-TERM GROWTH AVENUES

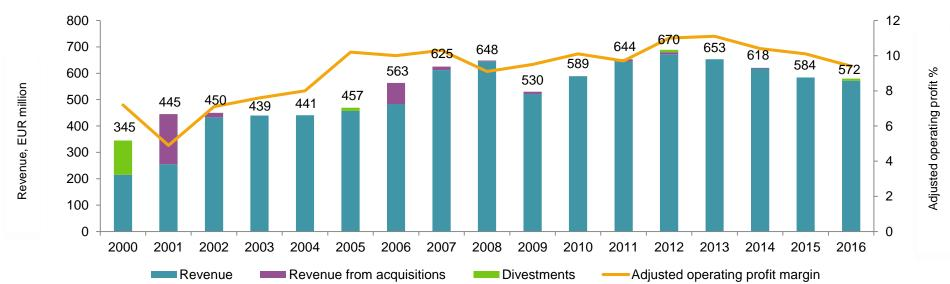






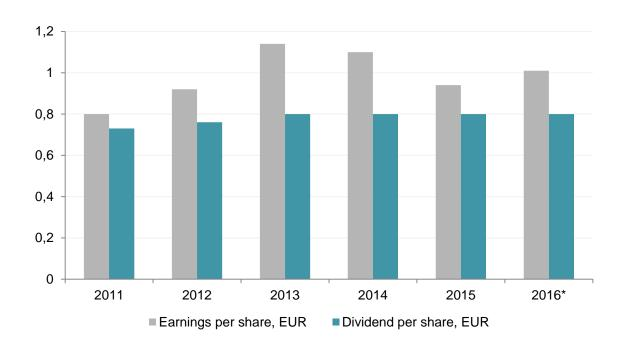
## Long term financial development







### Stable dividend outflow



\*Board of Directors' proposal for the Annual General Meeting

- Dividend policy: Target is to pay at least 40 % of annual adjusted net income as dividends
- Historical dividends have corresponded to approximately 70-90% of the adjusted net income



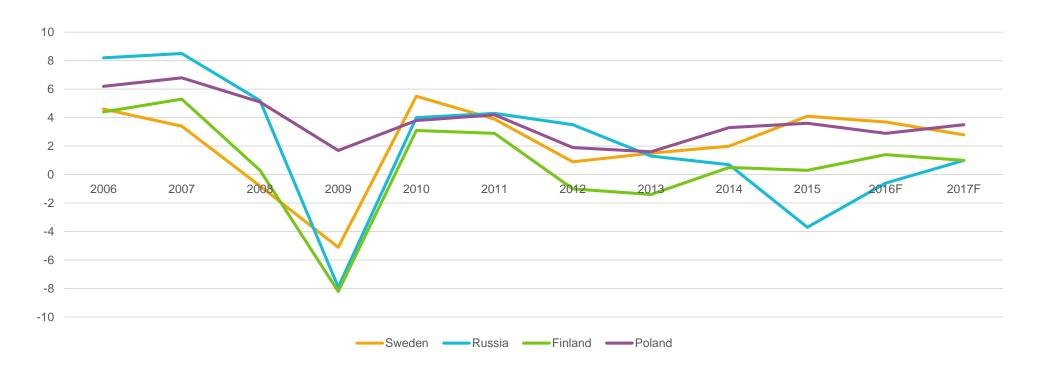
## Outlook

April 4, 2017 20



## Stable development in the west, worst seems to be over in the east

GDP development of Tikkurila's key markets, %

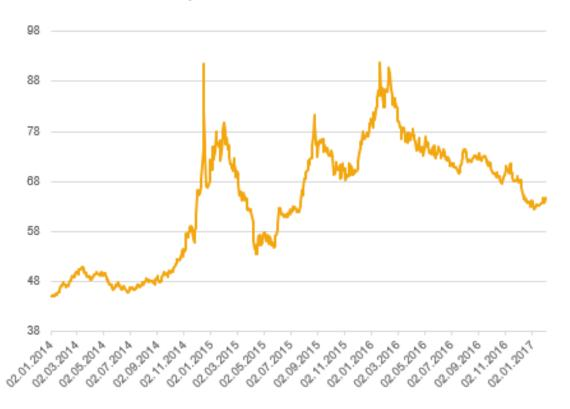






## Ruble strengthened during the year but remained weaker than in the previous year

#### EUR/RUB exchange rate



- In 2016, the EUR/RUB average exchange rate was approximately 74 (vs. approximately 64 at the end of January 2017)
- 10 percent change in the EUR/RUB exchange rate leads to approximately EUR 12 million impact on revenue
- Situation in Russia is more stable but the consumer confidence and purchasing power remain at a low level. Oil price, in particular, determines to a large extent the outlook for the Russian economy



### **Guidance for 2017**

#### Revenue and profitability of Tikkurila 2009–2016



#### Outlook and guidance for 2017

Among Tikkurila's key markets in Sweden and Poland, the fairly strong economic growth is expected to continue in 2017. The economies of Finland and Russia are also anticipated to grow slightly. Demand for paint is predicted to moderately increase in Tikkurila's operational area during the current year. The importance of the professional segment is growing, which affects the sales structure of the Tikkurila Group.

Raw material prices are expected to rise, but Tikkurila will aim to compensate for this impact by intensifying its raw material procurement, increasing local purchasing in Russia, and by increasing its sales prices. Furthermore, there are risks related to the availability of titanium dioxide.

Tikkurila expects its revenue and adjusted operating profit for the financial year 2017 to increase from the 2016 level.



# TIKKURILA INSPIRES YOU TO COLOR YOUR LIFE.TM